



TATSUNO

In Innovation, In Reliable Services

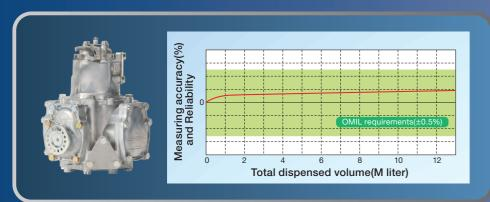
Tatsuno Dispensers always moving to the next step

Sunny-XE

We pride the versatility of our lineup, offering up to four type dispensers and their pumps with a variety of nozzle positions and housing widths while catering for the four major oil products.

Features of Sunny-XE without comparison

- Excellent measuring accuracy over a long time
- Even better quality, even more durable
- Lower Maintenance Costs
- Energy Saving
- Dedicated Tatsuno Hanging Parts Array
- Equipped with reliable high-precision Tatsuno meter



4-piston type



Lobe type

You can surely find the most suitable pumps for your operation among Sunny-XE series models.



- Large Easy-to-see LCD Display with LED Backlight.
- New LCD Panel much enhanced in durability.
- Power saving feature turns off the backlight and becomes idle when not in use.
- The larger 40mm character text font has excellent visibility. Moreover, the 7-digit readout can cope with any currency.
- Because of the multi-display function, totalizer functionality and maintenance information can be displayed as well as counter functions.
- Counter area can be upgraded to expand functions.
- Outdoor Payment Terminal(OPT) and printer can be accommodated in this counter area.
- Preset function enables accurate measurement of fueling up to the amount and volume set in advance.
- 10 keys are available for preset operations.
 By setting these keys, fueling operation will be more effective.
- By using the keypad buttons, just-stop fueling becomes possible without the need for constant troublesome adjustments in operating the nozzle.
- Electromagnetic totalizer employs a fraud prevention system.
- Easy accessibility to the control board and internal electronic components has made daily inspection and maintenance simple.

Nozzle Hanger

• Ergonomically designed for safer operation, easier handling and longer life.

Tatsuno Nozzles

- Improved durability
- Increased delivery speed
- Easy handling

Single plane / Double-plane Swivel

- Easy hose handling
- Simple maintenance

·**1-**

Functions and Devices

Highly precise, Highly durable, Highly informative

The fuel retailing service stations are the most important communication sites where drivers and operators directly meet.

Tatsuno Sunny-XE Series provides accurate fuelling, long life, operational functions for easy handling and a variety of transaction information to catch and fascinate operators' and drivers' minds.



Nozzle developed for easy use

Outstanding features for easy handling and long life.



Enhanced counter

The 7-digit readout can cope with any currency in the world. Larger figures make visibility better than ever.



Eco-power feature

Power is turned off to save energy when not in use.



Large nozzle hanger reduces loads when handling the nozzle

Smooth handling of hose and nozzle with excellent design and longer durability



Improved security for fraud transaction – Optional

Always monitors all fuelling transactions.
The counter displays the fraudulent contents when detected.



Enriched safety devices - Optional

Earthquake detection-and-stop function and emergencystop button function are available for safe operation.



Accessories for nozzle and hose - Optional

Prepared for easy operation and product identification to avoid mis-fuelling.



Everyone in the world prefers Tatsuno

Tatsuno major components such as the pumping unit and meter employed in dispensers have enjoyed high reputation for its technology and performance record worldwide. You can use our reliable pumps and dispensers at ease.



Sunny-XE can be adopted to the various sites through the application of multiple models, and laid out in compliance to your varying needs.

You can select and combine the most suitable models for your sites among our lineup of Sunny-XE series.

- 3 -

- 4

3331

SDB 3331

SSB 3331

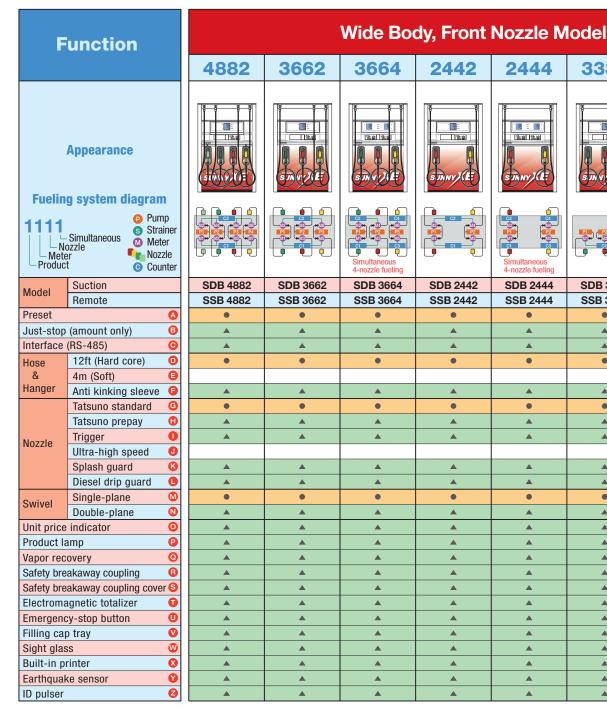
▲

3332

SDB 3332

SSB 3332

•









Tatsuno prepay nozzle



Single plane swivel



Double-plane swivel



Anti kinking sleeve



Trigger nozzle



Ultra-high speed nozzle



Sight glass



Safety breakaway coupling



Safety breakaway coupling cover

	Na	irrow Bod	y, Front N	ozzle Mod	del	Narrow Body, Side Nozzle Model		
	2442	2444	2222	1222	1111	2222	1222	1111
	SUMAE	SUM AE	SUMN XE	SUNN (X E	SUMM XE	SUNNYXE	SUMMY XE	SUMMYXE
		Simultaneous 4-nozzle fueling	C2 C2 C2 C3	62	C		22 01	C1
	SDA 2442	SDA 2444	SDA 2222	SDA 1222	SDA 1111	SDA 2222-S	SDA 1222-S	SDA 1111-S
	SSA 2442	SSA 2444	SSA 2222	SSA 1222	SSA 1111	SSA 2222-S	SSA 1222-S	SSA 1111-S
a	•	•	•	•	•	•	•	•
0	<u> </u>	A	A	A	A	A	A	A
0	•	•	•	•	•	•	•	•
3						•		
3	A	A	A	A	A	A	A	A
0	•	•	•	•	•	•	•	•
•	<u> </u>	<u> </u>	<u> </u>	<u> </u>	<u> </u>	<u> </u>	<u> </u>	<u> </u>
0	<u> </u>	<u> </u>	<u> </u>	<u> </u>	A		<u> </u>	<u> </u>
0								
(3)	A	A	A	A	A	A	A	A
•	<u> </u>	A	A	A	A	A	A	A
M	•	•	•	•	•	•	•	•
0	A	A	A	A	A	A	A	A
0	A	A						
(2)	A	A	A	A	A			
0	A	A	A	A	A	A	A	A
B	A	A	A	A	A	A	A	A
S	A	A	A	A	A	A	A	A
0	A	A	A	A	A	A	A	A
0	<u> </u>	A	A	A	A	A	A	A
	A	A	A	A	A	A	A	A
W		A	A			A	A	A
3								
9	<u> </u>	<u> </u>	A	<u> </u>	<u> </u>	<u> </u>	<u> </u>	<u> </u>
	A	A	A	A	A	A	A	A








Diesel drip guard



Electromagnetic totalizer



Emergency-stop button



Filling cap tray



Keysheet (16 key+10 key)



Unit price indicator



Product lamp



Built-in printer



Printer-exclusive Keysheet (Small display for Preset)

List of Functions/Models



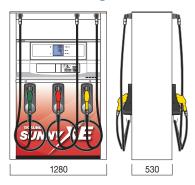
	Ultra-high Speed Model							
	4222	4222	4222	4222	2222	2222	2111	2111
	SUNNYXE	SUNNY (1:	SUNNY XE	SUMPLE	SUMMYXE	SUMMALE	SUMNYXE	SUNIXE
	Ultra-high speed type	Ultra-high speed type	Ultra-high speed type	Ultra-high speed type	Ultra-high speed & High speed type	Ultra-high speed & High speed type	Ultra-high speed type	Ultra-high speed type
	SDF 4222-S	SDF 4222	Remote type only	Remote type only	SDC 2222-S	SDC 2222	SDC 2111-S	SDC 2111
	SSF 4222-S	SSF 4222	SSC 4222-S	SSC 4222	SSC 2222-S	SSC 2222	SSC 2111-S	SSC 2111
B	•	•	•	•	•	•	•	•
0	<u> </u>	A	A	A	A	A	A	A
0		_	_	_	_		_	_
a	•	•	•	•	•	•	•	•
9								
G	A	A	A	A	A	A	A	A
0								
0					•	•		
0	•	•	•	•	•	•	•	•
(3)								
0								
M	•	•	•	•	•	•	•	•
0								
0								
9								
0								
B	<u> </u>	<u> </u>	<u> </u>	A	<u> </u>	A	A	<u> </u>
0	<u> </u>	A	A	A	A	A	A	A
0		<u> </u>	<u> </u>	<u> </u>	<u> </u>	<u> </u>	<u> </u>	<u> </u>
O		_	_					_
Ø								
8		A		A		A		A
0	A	A	A	A	A	A	A	A
2								



Tatsuno has prepared a highly flexible lineup able to cater for your requirements through any versatile combination of Placement (wide and narrow bodies), Model (suction and remote) and Pump Speed (standard, high and ultra-high).

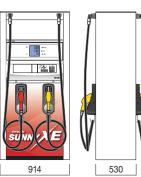
Dimensions

Wide body model



Front Nozzle

Narrow body model



Front Nozzle



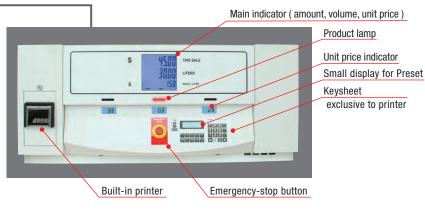
530

Side Nozzle

Display Counter



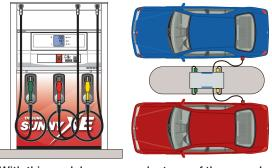
The new display's effective design allows for clear and better visibility making operation easy and simple.



Selection of Models

Lane Oriented

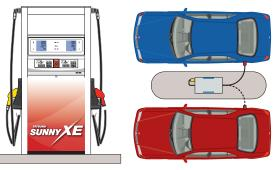
Front nozzle model



With this model, you can select any of three products through three hoses equipped on both sides allowing vehicles to commence simultaneous fuelling of the same or different product from either side.

Island Oriented

Side nozzle model



You can introduce the island oriented model for an economic budget.

Main Specifications

			Standard Speed (Gasoline / Diesel)	High Speed (Diesel)	Ultra-high Speed (Diesel)				
Delivery S	peed	Suction Model	40 L/min. (Simultaneous fuelling: 35 L/min)	70 L/min. (Simultaneous fuelling: 40 L/min)	140 L/min. (Simultaneous fuelling: 100 L/min)				
		Remote Model	Depe	pacity					
Measuring Accuracy		су	±0	±0.5%					
Flow Motor			4-piston type positive displacement n	32mm Lobe meter					
Flow Meter			Optional: Mechanical calibration adjuster						
Suction Pumping Unit			Internal silent gear pump with air separator, by-pass valve, suction strainer and check valve						
Suction Head (Suction Model)		ction Model)	4m (Gasoline Column)						
Motor (Suction Model)		odel)	Standard: 1-phase induction motor, explosion-proof, 220~240 VAC±10%, 50/60Hz 560W for standard speed, 750W for high speed						
			Optional: 3-phase induction motor, explosion-proof, 380~415 VAC±10%, 50/60Hz 750W						
	Туре		Micro-computer type electronic counter (LCD)						
	Character Color		Black characters on a blue field with bright LED back light						
			Price: 7 digits [0.01 ~ 99,999.99] / Readout: 40H mm						
Counter	Display		Volume: 7 digits [0.01 ~ 99,999.99] / Readout: 40H mm						
Counto	lei Dispiay		Unit Price: 5 digits [0.01 ~ 999.99] / Readout: 25H mm						
			** Depending on POS registration, the display shows 'Price: 6 digits, Volume: 6 digits, Unit price: 4 digits'.						
	Electronic Totalizer		8+2 digits or 7+3 digits						
	Other Functions		Self-diagnosis, Over voltage protector, Battery back-up						
Preset keysheet			Standard: Volume and amount can be preset using a 16-key-sheet + 10 programmable one-touch key buttons Optional: No function						
	Totalize	r	Electronic: 10 digits [99 999 999.99 Liters]						
Totalizer	Daily Totalizer		Electronic: 10 digits [99 999 999.99 Liters]						
	Electromagnetic Totalizer		Mechanical: 7 digits [9 999 999 Liters]						
Reset Dev	Reset Device		Automatic reset in Nozzle Hanger						
Nozzle			Standard: Tatsuno nozzle with colored so Optional: Compatible with other makes	arf guard / Spout size : 13/16" or 15/16"	32mm automatic stop nozzle				
Swivel			Standard: Tatsuno single plane swivel /	Optional: Tatsuno double-plane swivel or Compatible with other makes					
Hose			Standard: 3/4"×12 ft, Black, Oil resistant	/ Optional: Color & length by request	1 ^B or 1-1/4 ^B × 4m, Black, Oil resistant				
Safety Bre	Safety Breakaway Coupling		Standard: Tatsuno (Non-reusable) /	Optional: Compatible with other makes					
Sight Glass (Optional)		nal)	Standard: Tatsuno original type / Optional: Compatible with other makes						
Filter (Remote Model)		del)	Standard: Paper filter / Optional: Reusable metal strainer						
Housing color			Standard: White with black base /	ck base / Optional: Colors by request					
POS Interface			Standard: No POS interface / Optional: RS-485						
Pulser			0.01 L/pulse						
Initial-setting Method		nod	Keysheet						
Flow Control Valve		•	2-stage solenoid valve						
Connection	Connection kit for underground piping		Suction: Flexible tube, Flange, 1-1/2" threaded						
(Optional)			Remote: 1-1/2" threaded connection pipe for shear valve use						
Eathquake Sensor (Optional)			Effective against earthquakes with a seisr	mic acceleration level of more than 100 GAL	(5+ on the Richter Scale)				

- 1) Size and length of hose
- 2) Size and type of nozzle/swivel
- 3) Type of oil product, suction conditions, and local piping conditions
- 4) With/without presets

Specifications are subject to change with or without prior notice.



TATSUNO CORPORATION

International Marketing Dept.

1-1, Kasama 4-Chome, Sakae-ku, Yokohama, 247-8570, Japan Telephone:+81-(0)50-9000-0555 Fax:+81-(0)45-893-4680

http://www.tatsuno.co.jp/